

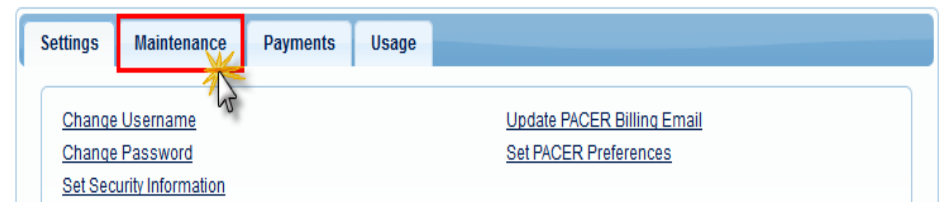
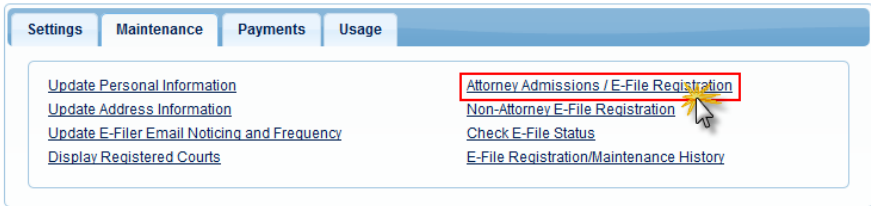
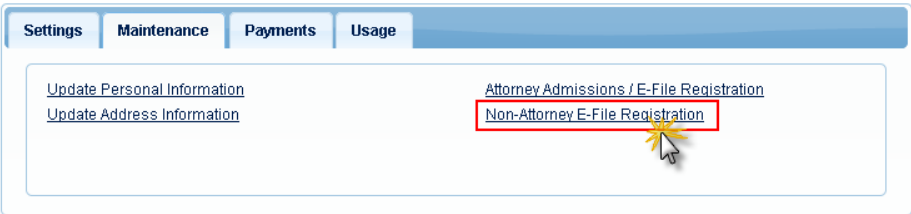
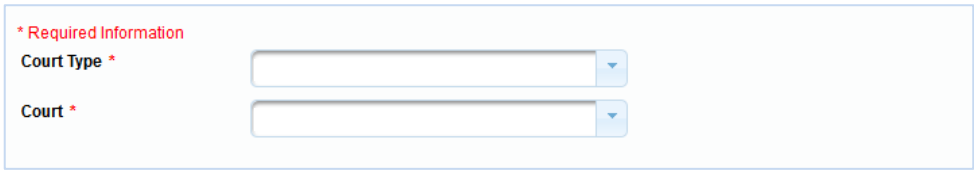


Request Electronic Filing Access

User has an Existing PACER Account

STEP	ACTION
1	Go to www.pacer.gov
2	Select Manage My Account 
3	Login using your current PACER Username and Password 
4	Select the Maintenance Tab 

STEP	ACTION
5	<p>Select either Attorney Admissions/E-File Registration</p>  <p>Or Non-Attorney Admissions/E-File Registration (Creditor/Trustee/etc)</p> 
6	<p>Complete all sections of the E-Filing Registration section and select Next.</p> <p>Choose the desired Court (<i>Western District of Wisconsin Bankruptcy</i>) and follow the remaining prompts.</p> 
<p>Once the information is submitted the Court will review the request.</p> <p>An approval email will be sent once filing access is granted.</p>	